

#### **LINEAR BAR GRILLES** PRODUCT SPECIFICATIONS



# LB-20 Linear Bar Grille

201 632 3759 www.vexell.com support@vexell.com



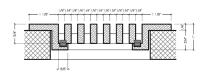
#### **Standard Features**

- + 15° DEFLECTION ANGLE
- + MAGNETIC REMOVABLE CORE
- + INSET OR FLUSH MOUNT FRAMES (F or I)
- + (7) WOOD SPECIES



## LB-20 F Frame

(stock sizes available)



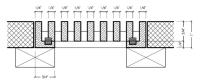
#### **Available Options**

- + CUSTOM SIZES
- + OVERSIZED SEGMENTED LENGTHS
- + CUSTOM STAIN OR PAINTED FINISHING
- + FIXED CORE



## LB-20 | Frame

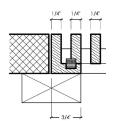
(stock sizes available)

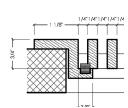


### Available Frame Types

**F** frame

I frame











FINISHED

## **Measuring Guide**

201 632 3759 www.vexell.com support@vexell.com



## THIS GUIDE WILL SHOW YOU HOW TO MEASURE AND SELECT THE RIGHT GRILLE SIZE.

Measurements should match the width and length of your opening's inside dimension. It is recommended to allow for clearance tolerances.

